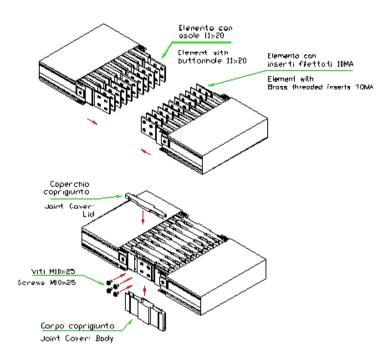
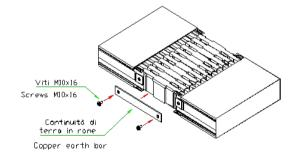


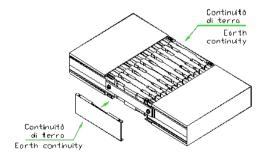
ASSEMBLY INSTRUCTIONS - LINE COVER

12. Follow the previous instructions from point 1 to 10, then assemble the plastic cover joints;

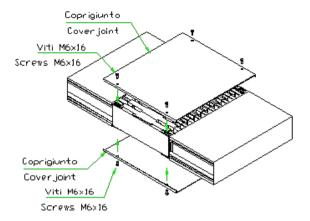


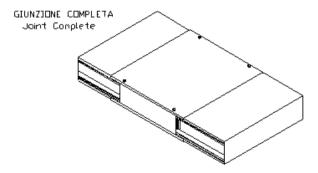
- 13. If the external PE bar is provided, fasten it with two M10 screws before fixing the continuity elements of the lateral structure;
- 14. Position then the continuity elements of the lateral structure;





15. Position the two covers and fasten them with 4 M6x16 screws each.







ATTENTION: remove the film on the cover before setting the line.